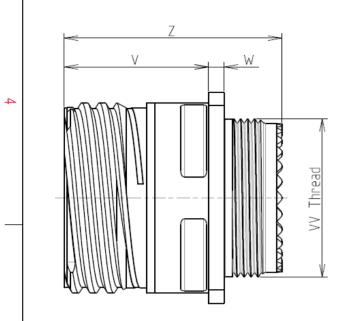

		Ŧ	۵	н <b>т</b>	m		0
--	--	---	---	------------	---	--	---







LAYOUT SHOWN AS

Keying Shown as example

## CHARACTERISTICS

BASIC SERIES:

SHELL SIZE : 25

Н

SHELL TYPE : Square Flange Receptacle

CONTACT TYPE : Standard Crimp Contact

PLATING : W = Olive drab Cadmium

ယ

 $\sim$ 

-Standard : Based on MIL-DTL-38999 Series III

-Shell Material	: Aluminium			
-Shell Plating	: Olive drab Cadmium			
-Insulator	: Thermoplastic			
-Contacts : Copper Alloy				
-Seals & Grommet	: Silicon Elastomer			
-Contact Plating	: Gold over copper Alloy 0.8µm minimum			
-Durability	: 500 Mating cycles			
-Delivered with Souriau contacts and Accessories				
-Temperature Range	65°C to +175°C			
-Salt Spray	: 500 hours			

8D 0

G

25

W

90

S

F

В

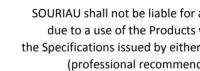
Connector	r dimension
Dim	Nominal
Р	3.91±0.2
РР	6.15±0.2
R1	38.1
R2	34.93
S	46±0.3
V	20.07+0/-1.25
W	2.1/3.2
Z	31.5 Max
VV THREAD	M37x1-6g


**ORIENTATION : B** 

CONTACT LAYOUT : 25-90

CONTACT TYPE : SOCKET(500 Matings)

Е





	₿ ▶					
		}			4	
AS EXA	AMPLE				3	
any non-conformity or damage which does not comply with r of the Parties or by a third party dation, technical notice.) Intry Jurisdiction & Control List R Not Listed						
<u> </u>	9030			MODN	-	
		CUSTOME	R DRAWING	MOD N°		
um	Receptacle 8D series					
ar :	NPRDS / PROJECT <b>859</b>					
This document is the property of						
	.COM SOURIAU it must not be reproduced or communicated without permission					
	DRG N°			SHEET		
WS	OSB-C			1/2	J	
	В		А			

-	Ŧ	۵	וד	m		0	
		Contact Layout				Pa	anel Cutout
4		$ \begin{array}{c} \varphi^{\mu} & \varphi^{\mu} $			Ā	SQUARE FLANGE RECEPTACLE (TYPE 0) REAR MOUNTING	
	Contact position ID  Locatic (mm)    A  +.065 (1.65)    B  +.275 (6.99)    C  +.490 (10.67)    D  +.490 (12.45)    E  +.531 (13.49)    G  +.490 (12.45)    H  +.420 (10.67)	Y-axis (mm)  Contact position ID  X-axis (mm)  Y-axis (mm)    +.533 (13.54)  a  +.404 (10.26)  +.125 (3.18)    +.466 (11.84)  b  +.337 (11.10)  +.000 (0.00)    +.337 (18.66)  c  +.404 (10.26)  +.125 (3.18)    +.227 (5.77)  d  +.314 (7.98) 221 (5.61)    +.093 (2.36)  e  +.245 (6.22) 337 (8.56)   227 (5.77)  g  +.000 (0.00) 395 (10.03)   337 (8.56)  h 136 (3.45) 424 (10.77)			£ 22 −	ØA	5 <u>7</u>
ယ	$\begin{array}{c c} K & +0.65(1.65) \\ L & -0.66(1.65) \\ M &275(6.99) \\ N &420(10.67) \\ P &490(12.45) \\ R &531(13.49) \\ S &531(13.49) \\ T &490(12.45) \\ U &420(10.67) \\ V &275(6.99) \\ W &065(1.65) \\ X & +.136(3.45) \\ Y & +.245(6.22) \\ Y & +.245(6.22) \end{array}$	$\begin{array}{c c c c c c c c c c c c c c c c c c c $				Dim ØA ØAA R1 ØT	
	size ment no. contacts co 25 -90 4	Size ontacts  Service rating  Contact location  Standard contact    8 te note)  Twinax  W. Z  M39029/90-529  M39029/91-530    16  I  Y. X.A. AA  M39029/56-364  M39029/56-352    20  I  All others  M39029/56-363  M39029/56-351	2			SOURIAU shall not be lia due to a use of the Pr the Specifications issued b (professional reco	oducts whi y either of
N						PN: 80	Country FR 0025W
					A 08-10-20 ISS DATE Designed By:	16 First Release Latest modification - by Date:	
					TITLE SCALE NA	Gener 	minium ral linear rances: ±
					SOURIA	U WWW.SOUF	RIAU.C
				_	FORMAT A3		JRIAU D25W9
	Н	G	F	E	D	С	

