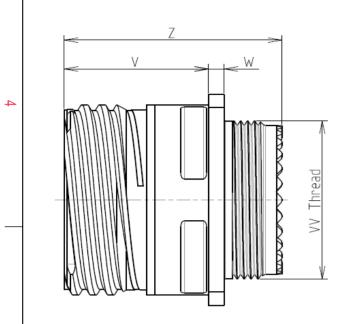
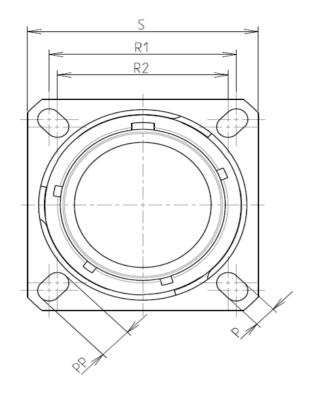

—	۵	П	m	D	0







LAYOUT SHOWN AS

Keying Shown as example

CHARACTERISTICS

ယ

 \sim

-Mass

BASIC SERIES:

SHELL SIZE : 15

Н

SHELL TYPE : Square Flange Receptacle

CONTACT TYPE : Standard Crimp Contact

PLATING : W = Olive drab Cadmium

-Standard : Based on MIL-DTL-38999 Series III

-Shell Material	: Aluminium			
-Shell Plating	: Olive drab Cadmium			
-Insulator	: Thermoplastic			
-Contacts	: Copper Alloy			
-Seals & Grommet	: Silicon Elastomer			
-Contact Plating	: Gold over copper Alloy $0.8 \mu m$ minimum			
-Durability	: 500 Mating cycles			
-Delivered with Souriau contacts and Accessories				
-Temperature Range	- 65℃ to +175℃			
-Salt Spray	: 500 hours			

: 29.42 g ± 10%

8D 0

G

15

W

35

S

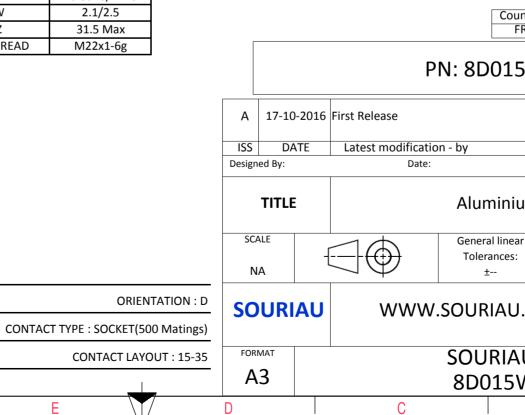
F

D

Connector dimension			
Dim	Nominal		
Р	3.25±0.2		
PP	4.39±0.2		
R1	24.61		
R2	23.01		
S	31±0.3		
V	20.83+0/-1.25		
W	2.1/2.5		
Z	31.5 Max		
VV THREAD	M22x1-6g		

Е

SOURIAU shall not be liable for due to a use of the Products the Specifications issued by either (professional recommend



	σ		A			
		•			4	
AS EXA	AMPLE				3	
s whic er of t	non-conformit ch does not co he Parties or b on, technical n Jurisd	mply with by a third part			2	
5W	W35SD					
				MOD N°		
		CUSTOME	R DRAWING			
um	m Receptacle 8D series					
ar :	NPRDS / PROJECT 859					
		_	cument is the prop	erty of	1	
	.COM SOURIAU it must not be reproduced or communicated without permission					
	DRG N°			SHEET		
W3	SSD-C		Δ	1/2	J	
	В	I	А			

_	Ŧ	۵	п –	m	D	0	
		Contact Layout				Р	anel Cutout
4	-x				2	SQUARE FLANGE RECEPTACLE (TYPE 0) REAR MOUNTING	
	Contact position ID Loc X-axis (mm) 1 +045 (1.14) 2 +.123 (3.12) 3 +.211 (5.36) 4 +.254 (6.45) 5 200 (0.70) 6 +.247 (6.27) 7 +.200 (5.08) 8 +.130 (3.30) 9 +.045 (1.14) 10 045 (1.14)	+.160 (4.06) 22 +.170 (4.32) 050 (1.2 +.080 (2.03) 23 +.123 (3.12) 127 (3.2 010 (25) 24 045 (1.14) 127 (3.2 098 (2.49) 25 045 (1.14) 172 (4.3 175 (4.45) 26 123 (3.12) 127 (3.2 -232 (5.89) 27 170 (4.32) 050 (1.2 252 (6.56) 28 170 (4.32) 040 (1.0	2) 7) 3) 77 7) 31 7) 7) 7) 7) 7)			ØA	<u>ØT</u>
ى نى	11 -130 (3.30) 12 -200 (5.08) 13 -247 (6.27) 14 -266 (6.76) 15 -254 (6.47) 16 -211 (5.36) 17 -123 (3.12) 18 -045 (1.14) 19 +.045 (1.14)	-232 (5.89) 30 045 (1.14) +.172 (4.3) 175 (4.45) 31 +.045 (1.14) +.074 (1.8) 098 (2.49) 32 +.090 (2.29) 004 (0.1) 010 (.25) 33 +.045 (1.14) 082 (2.0)				Dim ØA ØAA R1 ØT	
						SOURIAU shall not be lia due to a use of the Pr the Specifications issued b (professional reco	roducts whi by either of
N							Country FR
					A 17-10-201	PN: 8	D015W
					ISS DATE	Latest modification - by	
					Designed By:	Date:	iminium
_					SCALE NA		eral linear erances: ±
					SOURIAL	J WWW.SOUI	RIAU.C
					FORMAT A3		JRIAU 015W3
L	Н	G	F	E	D	С	

